North Hertfordshire District Council

Accessibility Assessment Report

24th October 2019





© Copyright Shaw Trust 2019

Unless stated otherwise, copyright in this report (including content and design) is owned by the Shaw Trust or used under licence.

You may not reproduce, adapt, modify, communicate to the public, reproduce or otherwise use any part of this report (in particular for commercial purposes) except as set out below, or otherwise with the express written permission from the Shaw Trust.

You may make limited copies of the content contained within this report in accordance with the fair dealing and fair use provisions of the Copyright Act 1968 (Cth), including copies for research, study, criticism, review or news reporting.

Table of Contents

Table of Contents	2
Introduction	3
Executive Summary	3
Web Content Accessibility Guidelines Web Content Accessibility Guidelines 2.1	
Methodology	
Scope	
Technical Testing Manual User Testing	
Audit Details	
Audit Results	9
Results Summary	
Priority A Issues	14
STAS-F01: Unlabelled Form Fields	
STAS-F02: Empty Button	
STAS-F03: Ambiguous Button Labelling	
STAS-F04: Ambiguous Form Fields	
STAS-F05: Missing Notification of Mandatory Form Fields	
STAS-F06: Form Error Handling	
STAS-F07: Non-Descriptive Alt Text	
STAS-F08: Missing Alt Text	
STAS-F09: Incorrect Heading Structure STAS-F10: Empty Headings	
STAS-F10. Empty readings	
STAS-F12: Inaccessible Non-HTML Documents	
STAS-F12: Maccessible Non-Frink Documents	
STAS-F14: Non-Descriptive Page Titles	
STAS-F15: Duplicate ID's	
STAS-F16: HTML Markup Errors	
Priority AA Issues	73
Advisories	74
STAS-A01: Links to Non-HTML Documents	
STAS-A02: Accessibility Statement	79

Introduction

Shaw Trust Accessibility Services conducted an accessibility audit on the North Hertfordshire District Council website. This report documents the outcomes of the accessibility audit, identifying accessibility issues and describing their impact on users. In addition, to help solve each accessibility issue, practical solutions and best practices are provided.

The aims of this report are to firstly, identify accessibility barriers, and secondly, provide guidance on how to remove barriers to prevent older people and people with disabilities from being excluded.

Executive Summary

This report documents the outcomes of the accessibility audit on the North Hertfordshire District Council website carried out by Shaw Trust Accessibility Services, 16 September 2019. The website was evaluated against the W3C Web Content Accessibility Guidelines (WCAG) 2.0 up to conformance level AA (see <u>Web Content Accessibility Guidelines</u> for details). Automated evaluation tools and manual testing by an experienced in-house pan-disabled testing team were utilised to complete a comprehensive accessibility audit (see <u>Methodology</u> for details).

The North Hertfordshire District Council website met 16 of the 25 (64%) applicable success criteria required for level A conformance and 14 of the 17 (82%) applicable success criteria required for level AA conformance.

Based on these results, Shaw Trust Accessibility Services is unable to award the North Hertfordshire District Council website an accessibility accreditation at this time. In order to be awarded a Shaw Trust Level AA accreditation,100% conformance with level A success criteria and level AA must be achieved. In order to be awarded a Shaw Trust AAA accreditation, 100% conformance with level A, level AA and level AAA must be achieved.

At present, the North Hertfordshire District Council website does not conform to the minimum level of accessibility (level A). Non-conformance to the minimum level of accessibility will result in a wide range of users from being excluded from being able to access the website. However, this report also provides guidance to help achieve accessibility conformance and accreditation in the future.

Web Content Accessibility Guidelines

The World Wide Web Consortium (W3C) is the leading standards organisation for the World Wide Web who provides guidelines and specifications for many web technologies. The Web Accessibility Initiative (WAI), a branch of the W3C, is responsible for developing the Web Content Accessibility Guidelines (WCAG). The WCAG documents explain how to make Web content more accessible to people with disabilities including people with visual, hearing, cognitive and physical conditions. WCAG is recognised as the international standard for building accessible websites and measuring web accessibility.

Web Content Accessibility Guidelines 2.1

WCAG 2.1 was formally published on 5th June 2018, bringing web accessibility guidance up to date with modern web technologies and development techniques. As a result, the W3C WAI recommends using WCAG 2.1, instead of WCAG 1.0 or WCAG 2.0.

WCAG 2.0 is still a valid and very useful standard. WCAG 2.1 works in concert with WCAG 2.0 and is comprised of four principles: perceivable, operable, understandable, and robust. The principles are broken down into 13 guidelines consisting of success criteria. WCAG 2.0 defines three levels of success criteria:

Level A – Lowest success criteria

- Level AA Intermediate success criteria
- Level AAA Highest success criteria

Conformance to WCAG 2.1 is measured using the same three levels that define the success criteria:

Level A – Achieved when all applicable Level A success criteria are satisfied. This is considered to be the absolute minimum level of compliance.

Level AA – Achieved when all applicable Level A and Level AA success criteria are satisfied. This is considered to be the preferred level of compliance.

Level AAA – Achieved when all applicable Level A, Level AA and Level AAA success criteria are satisfied. This is considered to be the optimum level of compliance.

Learn more about the WCAG 2.1: http://www.w3.org/TR/WCAG

Methodology

To conduct a thorough accessibility audit, the use of both automated evaluation tools and manual user testing with assistive technologies is essential.

Although automated tools are able to assess individual pages or entire websites much more quickly than a human counterpart, they can only test against a limited section of WCAG and are unable to analyse semantics where human judgement via user testing is imperative.

It is also crucial that users who have a disability carry out manual testing. This is because firstly, it is almost impossible to replicate conditions of disabled users and their use of assistive technologies to a realistic degree of accuracy, and secondly, because testing with disabled users provide a more accurate measurement of accessibility.

Shaw Trust Accessibility Services use a combination of automated evaluation tools and in-house pan-disability user testing with assistive technologies to conduct a comprehensive accessibility audit. Accessibility audits are conducted against WCAG 2.0 Success Criterion. Testing is performed to level AA conformance unless a different level of conformance is requested.

Scope

In order to perform a comprehensive accessibility audit, the entire website must be tested. Although this can be achieved using automated evaluation tools, in many cases it is unfeasible to test an entire website manually. In this situation, the scope of manual testing is specified at the start of the audit.

The scope of manual testing involves establishing a representative sample of pages be employing various methods including using a list of pages common to many websites, inspecting the site for variations in layout and functionality and selecting pages at random. The sample may also include pages requested by the client.

In addition, the scope of manual testing may also include user journeys for sites that involve complex or multi-stage tasks, such as finding specific information, buying a product or completing a registration form. User journeys may be added to the scope of testing if deemed appropriate or at the request of the client.

Technical Testing

Technical testing involves testing the entire website for underlying technical errors or issues that could cause accessibility barriers. A Technical Consultant who possesses knowledge and experience of accessibility and web technologies conducts technical testing using one or more automated tools. These tools are used to scan pages for technical accessibility issues such as HTML/CSS parsing errors. The Technical Consultant then analyses and interprets the results.

Manual User Testing

The website is manually tested by an in-house team of experienced pan-disabled testers, many of which use assistive technologies. The team is made up of individuals with different disabilities to cover the widest range of accessibility barriers as possible. Each testing team consists of the following:

• Keyboard Only User

The user has a motor impairment that limits he or she to using only a keyboard to operate a computer or device. To make operation easier, the user may utilise an adaptive keyboard.

Voice Activation User

The user has a motor impairment that limits him or her to using only voice commands to operate a computer or device via assistive technology such as microphone and dictation software.

• Screen Reader User

The user has a visual impairment that limits him or her to using assistive technology such as a screen reader to operate a computer or device via keyboard control and feedback via synthesised audible descriptions of visual elements.

Low Vision User

The user has a visual impairment that limits his or her access to content presented at 100% magnification. The user utilises system/browser controls or assistive technology to increase screen magnification.

Colour Blind User

The user has a visual impairment that limits his or her access to content within a certain colour spectrum. The user utilises system/browser controls or assistive technology to change the content's colour spectrum.

• Deaf or Hard of Hearing User

The user has a hearing impairment that limits his or her access to audio content.

• Learning Difficulties User

The user has a learning disability that limits his or her access to content that is presented in a way that requires a high level of literacy.

Note: Testers may have a combination of disabilities.

Manual auditing consists of each member of the team performing tests and/or completing user journeys based on criteria relevant to their individual disability and accessibility guidelines. The testers use multiple browsers, browser tools and assistive technologies in an aim to locate issues. They then report their findings and provide constructive feedback to help pinpoint and provide solutions to accessibility barriers.

Audit Details

Client Details

Organisation	North Hertfo	rdshire District Council
Primary Contact	Name Email	Gavin Midgley Gavin.Midgley@north-herts.gov.uk

Provider Details

Organisation	Shaw Trust	Accessibility Services
Primary Contact	Name Position Email Phone	Graham Rees-Evans Technical Account Manager graham.rees-evans@shaw-trust.org.uk 0203 215 2745

Testing Details

Туре	Website	
URL	www.north-herts.gov.uk	
Name	North Hertfordshire Distric	ct Council Website
Description	A website portal for the No	orth Hertfordshire District Council
Primary Language	English	
Testing Type	Assessment	
Testing Environment	Windows 7	
	Internet Explorer 11 / Fire JAWS 16 / NVDA 2011 / 2 Speaking 13	fox / Chrome ZoomText 10 / Dragon Naturally

	Sam Hopkins Adam Armstrong	Low Vision & Colour Learning Difficulties
Technical Account Officer	David Davies	
Technical Consultant	Graham Rees-Evans	
Quality Assurance	Graham Rees-Evans	
Dated Tested	16/09/2019	
Date Report Issued	07/10/2019	

Audit Results

Results Summary

Priority A Results

Issue(s) Ref	Success Criterion	Current Results
STAS-F01/F02/F03/ F04/F05/F07/F08/ F12	1.1.1 Non-text Content	FAIL
	1.2.1 Prerecorded Audio-only and Video-only	N/A
	1.2.2 Captions (Prerecorded)	N/A
	1.2.3 Audio Description or Media Alternative (Prerecorded)	N/A
STAS-F01/F02/F03/ F04/F09/F10/F11	1.3.1 Info and Relationships	FAIL
	1.3.2 Meaningful Sequence	PASS
	1.3.3 Sensory Characteristics	PASS
	1.4.1 Use of Colour	PASS
	1.4.2 Audio Control	N/A
	2.1.1 Keyboard	PASS
	2.1.2 No Keyboard Trap	PASS
	2.1.4 Character Key Shortcuts	PASS
	2.2.1 Timing Adjustable	PASS
	2.2.2 Pause, Stop, Hide	PASS
	2.3.1 Three Flashes or Below Threshold	PASS
STAS-F13	2.4.1 Bypass Blocks	FAIL
STAS-F14	2.4.2 Page Titled	FAIL
	2.4.3 Focus Order	PASS
STAS-F11	2.4.4 Link Purpose (In Context)	FAIL
	2.5.1 Pointer Gestures	PASS
	2.5.2 Pointer Cancellation	PASS
	2.5.3 Label in Name	PASS
	2.5.4 Motion Actuation	N/A
	3.1.1 Language of Page	PASS
	3.2.1 On Focus	PASS
	3.2.2 On Input	PASS
STAS-F06	3.3.1 Error Identification	FAIL
STAS-F01/F02/F03/ F04/F05	3.3.2 Labels or Instructions	FAIL
STAS-F15/F16	4.1.1 Parsing	FAIL
STAS-F01/F02/F03/ F04/F05/F16	4.1.2 Name, Role, Value	FAIL
	Total Non-Applicable Compliant (Pass) Non-Compliant (Fail)	30 05 16 09

Priority AA Results

Issue(s) Ref	Success Criterion		Current Results
	1.2.4 Captions (Live)		N/A
	1.2.5 Audio Description (Prerecorded)		N/A
	1.3.4 Orientation		PASS
	1.3.5 Identify Input Purpose		PASS
	1.4.3 Contrast (Minimum)		PASS
	1.4.4 Resize Text		PASS
STAS-F07	1.4.5 Images of Text		FAIL
	1.4.10 Reflow		PASS
	1.4.11 Non-text Contrast		PASS
	1.4.12 Text Spacing		PASS
	1.4.13 Content on Hover or Focus		PASS
	2.4.5 Multiple Ways		PASS
STAS-F09/F10	2.4.6 Headings and Labels		FAIL
	2.4.7 Focus Visible		PASS
	3.1.2 Language of Parts		PASS
	3.2.3 Consistent Navigation		PASS
	3.2.4 Consistent Identification		PASS
STAS-F06	3.3.3 Error Suggestion		FAIL
	3.3.4 Error Prevention (Legal, Financial, Data)		N/A
	4.1.3 Status Messages		PASS
		Total Non-Applicable Compliant (Pass) Non-Compliant (Fail)	20 03 14 03

Issues

#	Ref	Issue	Level	WCAG References
1	STAS-F01	Unlabelled Form Fields	A	1.1.1, 1.3.1, 3.3.2, 4.1.2
2	STAS-F02	Empty Button	А	1.1.1, 1.3.1, 3.3.2, 4.1.2
3	STAS-F03	Ambiguous Button Labelling	А	1.1.1, 1.3.1, 3.3.2, 4.1.2
4	STAS-F04	Ambiguous Form Fields	A	1.1.1, 1.3.1, 3.3.2, 4.1.2
5	STAS-F05	Missing Notification of Mandatory Form Fields	A	1.1.1, 3.3.2, 4.1.2
6	STAS-F06	Form Error Handling	A/AA	3.3.1, 3.3.3
7	STAS-F07	Non-Descriptive Alt Text	A/AA	1.1.1, 1.4.5
8	STAS-F08	Missing Alt Text	А	1.1.1
9	STAS-F09	Incorrect Heading Structure	A/AA	1.3.1, 2.4.6
10	STAS-F10	Empty Headings	A/AA	1.3.1, 2.4.6
11	STAS-F11	Non-Descriptive Link Text	А	1.3.1, 2.4.4
12	STAS-F12	Inaccessible Non-HTML Documents	А	1.1.1
13	STAS-F13	Missing 'Skip' Navigation	А	2.4.1
14	STAS-F14	Non-Descriptive Page Titles	А	2.4.2
15	STAS-F15	Duplicate ID's	А	4.1.1
16	STAS-F16	HTML Markup Errors	А	4.1.1, 4.1.2

Priority A Issues

STAS-F01: Unlabelled Form Fields

Description

Providing a descriptive form field label will allow users to know what information to enter in a form field. Where a series of form fields relate to similar information, the context of the form fields needs to be included in the field description.

If Radio buttons and Checkboxes allow users to make selections from a set of options, they should be enclosed with a fieldset; this will allow users of assistive technology to be aware that the options presented relate to a group.

There are numerous form fields that do not have an associating label tag, making it difficult for certain users to understand the purpose of a field, such as on the 'Create Hitchin Events' page (See Figure 1) and the 'Create Public Events' page. (See Figure 2).

Some users will disable CSS, or apply their own style sheets to remove any background images or colours, to simplify the look of text to improve readability of the content. When the CSS is disabled, many of the pages display a text box with no labelling present, example occurrences of this can be seen on the

There were multiple pages that had unlabelled form fields present throughout the website.

In some cases the form label is not linked correctly to the form element, in other cases there is a fieldset and legend present along with a form label, which is then redundant.

T Missing form label
A form control does not have a
R corresponding label.
R <u>More Information</u>
Rep_as every
1 days
Every weekday
Every Mon, Wed, Fri
Every Tue, Thu
Repeats Every 1 weeks

Figure 1 shows unlabelled form labels on the 'Create Hitchin Events' page.

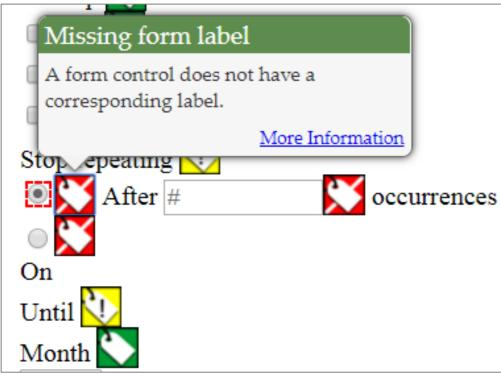


Figure 2 shows unlabelled form labels on the 'Create Public Events' page.

Example Occurrences

- https://www.north-herts.gov.uk/node/add/hitchin-events
- https://www.north-herts.gov.uk/node/add/event

Action Required

- 1. Ensure that all forms are labelled clearly and have correctly associated label tags.
- 2. Ensure fieldsets and legends are used correctly where appropriate.

WCAG References

1.1.1 Non-text Content: All non-text content that is presented to the user has a text alternative that serves the equivalent purpose, except for the situations listed below. (Level A)

• **Controls, Input:** If non-text content is a control or accepts user input, then it has a name that describes its purpose. (Refer to Guideline 4.1 for additional requirements for controls and content that accepts user input.)

1.3.1 Info and Relationships: Information, structure, and relationships conveyed through presentation can be programmatically determined or are available in text. (Level A)

3.3.2 Labels or Instructions: Labels or instructions are provided when content requires user input. (Level A)

4.1.2 Name, Role, Value: For all user interface components (including but not limited to: form elements, links and components generated by scripts), the name and role can be programmatically determined; states, properties, and values that can be set by the user can be programmatically set; and notification of changes to these items is available to user agents, including assistive technologies. (Level A)

Note: This success criterion is primarily for Web authors who develop or script their own user interface components. For example, standard HTML controls already meet this success criterion when used according to specification.

Further Information

Providing the correct label tag is important to indicate to users the purpose of the form field. An example of a form with correct label tags can be seen below:

```
<form action="demo_form.asp">
<label for="male">Male</label>
<input type="radio" name="gender" id="male" value="male"><br>
<label for="female">Female</label>
<input type="radio" name="gender" id="female" value="female"><br>
<label for="other">Other</label>
<input type="radio" name="gender" id="other" value="other"><br>
```

STAS-F02: Empty Button

Description

When navigating to a button, descriptive text must be presented to screen reader users to indicate the function of the button.

Providing descriptive button labelling will allow users to know what information to enter in a form field.

There are multiple pages present that contain empty buttons, examples can be found on the 'Home' page (See Figure 3) and the 'NH Now - digital magazine:' page (See Figure 4), the 'Create Hitchin Event' Page (See Figure 5), and on the 'Create Public Event' Page (See Figure 6).



Figure 3 shows the 'Home' page which has an unlabelled button (Shown in Red).

Select a Form Field	×
Select a Form Field Enter the terms you wish to search for. Edit Search Unlabeled 0 Button Search Button Unlabeled1 Edit https://issuu.com/northhertsdc/docs/nh_now_oct19 COPY Button Unlabeled 0 Button Unlabeled2 Edit Find in publication Unlabeled 2 Button Unavailable Unlabeled 3 Button Unavailable Button Button Unlabeled 0 Button Unlabeled 0 Button Unlabeled 0 Button	<u>QK</u> <u>C</u> ancel
Unlabeled 0 Button Unlabeled2 Edit Find in publication Unlabeled 2 Button Unavailable Unlabeled 3 Button Unavailable Button Button Button Unlabeled 0 Button Unlabeled 0 Button	

Figure 4 shows the 'NH Now - digital magazine: ' page which has unlabelled button's (Shown in Red).



Figure 5 shows the 'Create Hitchin Event' Page which has an unlabelled button.

٩	X
	Empty button
	A button is empty or has no value text.
	More Information

Figure 6 shows the 'Create Public Event' Page which has an unlabelled button.

User Comments

"On the 'Home' page, there is an incorrectly labelled 'Button' which is not labelled. The labelling to the element, as it is now, will not allow a screen reader user to easily identify exactly what is required from them.

On the 'NH Now - digital magazine: ' page, there is an incorrectly labelled lots of different fields' which is not labelled. The labelling to the element, as it is now, will not allow a screen reader user to easily identify exactly what is required from them.

The 'Search facility' also has an empty button which affects most pages on this site"

Alan Sleat Screen Reader Assessor

Example Occurrences

- <u>https://www.north-herts.gov.uk/</u>
- https://www.north-herts.gov.uk/home/council-and-democracy/news-and-publications/nhnow-digital-magazine-north-herts
- https://www.north-herts.gov.uk/node/add/hitchin-events
- https://www.north-herts.gov.uk/node/add/event

Action Required

1. Ensure that all forms elements are labelled clearly.

WCAG References

1.1.1 Non-text Content: All non-text content that is presented to the user has a text alternative that serves the equivalent purpose, except for the situations listed below. (Level A)

• **Controls, Input:** If non-text content is a control or accepts user input, then it has a name that describes its purpose. (Refer to Guideline 4.1 for additional requirements for controls and content that accepts user input.)

1.3.1 Info and Relationships: Information, structure, and relationships conveyed through presentation can be programmatically determined or are available in text. (Level A)

3.3.2 Labels or Instructions: Labels or instructions are provided when content requires user input. (Level A)

4.1.2 Name, Role, Value: For all user interface components (including but not limited to: form elements, links and components generated by scripts), the name and role can be programmatically determined; states, properties, and values that can be set by the user can be programmatically set; and notification of changes to these items is available to user agents, including assistive technologies. (Level A)

Note: This success criterion is primarily for Web authors who develop or script their own user interface components. For example, standard HTML controls already meet this success criterion when used according to specification.

STAS-F03: Ambiguous Button Labelling

Description

Providing descriptive button labelling will allow users to know what information to enter in a form field. Where a series of form fields relate to similar information, the context of the form fields needs to be included in the field description.

There are numerous form fields that do not have an associating label tag, making it difficult for certain users to understand the purpose of a field.

In some cases, the form label is not linked correctly to the form element and in other cases there is a fieldset and legend present along with a form label, which is then redundant.

Examples can be seen on the 'Home' page (See Figure 7), on the 'Moving into the area form' page (See Figure 8), and on the 'NH Now - digital magazine: ' page (See Figure 9).

Enter the terms you wish to search for. Edit Search
Lipiabeled 0 Button
Search Button Cancel
Load more Tweets Button
Close subscription dialog Button
Enter your email address Edit Enter your email address
Subscribe Button
No Thanks Button
Remind Me Later Button

Figure 7 shows the 'Home' page which has an ambiguous button (Shown in Red).

Select a Form Field	x
Begin (Button	Ōĸ
	Cancel

Figure 8 shows the 'Moving into the area form' page which has an ambiguous button (Shown in Red).

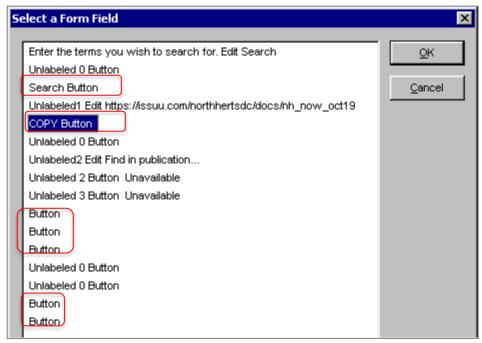


Figure 9 shows the 'NH Now - digital magazine: ' page which has ambiguous button's (Shown in Red).

User Comments

"On the 'Home' page, there is an ambiguous labelled 'Button' which is labelled 'no thanks and remind me later'. The labelling to the element, as it is now, will not allow a screen reader user to easily identify exactly what is required from them.

On the 'Moving into the area form (p1)' page, there is an incorrectly labelled 'button' which is just labelled 'begin'. The labelling to the element, as it is now, will not allow a screen reader user to easily identify exactly what is required from them.

"On the 'NH Now - digital magazine: ' page, there are incorrectly labelled fields'. The labelling to the element, as it is now, will not allow a screen reader user to easily identify exactly what is required from them."

Alan Sleat Screen Reader Assessor

Example Occurrences

- https://www.north-herts.gov.uk/
- https://northhertfordshire.erevenues.co.uk/rev/ctaxMovingInStart
- <u>https://www.north-herts.gov.uk/home/council-and-democracy/news-and-publications/nh-now-digital-magazine-north-herts</u>

Action Required

1. Ensure that all forms elements are labelled clearly.

WCAG References

1.1.1 Non-text Content: All non-text content that is presented to the user has a text alternative that serves the equivalent purpose, except for the situations listed below. (Level A)

• **Controls, Input:** If non-text content is a control or accepts user input, then it has a name that describes its purpose. (Refer to Guideline 4.1 for additional requirements for controls and content that accepts user input.)

1.3.1 Info and Relationships: Information, structure, and relationships conveyed through presentation can be programmatically determined or are available in text. (Level A)

3.3.2 Labels or Instructions: Labels or instructions are provided when content requires user input. (Level A)

4.1.2 Name, Role, Value: For all user interface components (including but not limited to: form elements, links and components generated by scripts), the name and role can be programmatically determined; states, properties, and values that can be set by the user can be programmatically set; and notification of changes to these items is available to user agents, including assistive technologies. (Level A)

Note: This success criterion is primarily for Web authors who develop or script their own user interface components. For example, standard HTML controls already meet this success criterion when used according to specification.

STAS-F04: Ambiguous Form Fields

Description

Providing a descriptive form field label will allow users to know what information to enter in a form field. Where a series of form fields relate to similar information, the context of the form fields needs to be included in the field description. The form field label should also show how it relates to other items in the form. Examples of ambiguous form fields can be seen on the 'Moving into the area, personal details' page (See Figure 10), and the 'NH Now - digital magazine: ' page (See Figure 11).

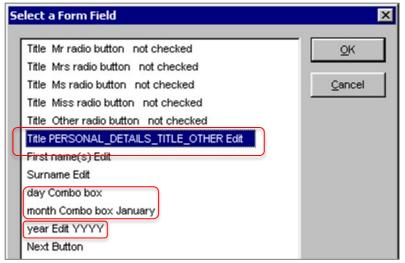


Figure 10 shows the 'Moving into the area, personal details' which has ambiguous form labels (Shown in Red).

5	elect a Form Field	×
	Enter the terms you wish to search for. Edit Search Unlabeled 0 Button Search Button Unlabeled1 Edit https://issuu.com/northhertsdc/docs/nh_now_oct19	<u>Q</u> K <u>C</u> ancel
	COPY Button Unlabeled 0 Button	

Figure 11 shows the 'NH Now - digital magazine: ' page which has an ambiguous form field (Shown in Red).

User Comments

"On the 'Moving into the area, personal details' page, there are incorrectly labelled 'edit boxes' which are just labelled 'personal_details_title_other and yyyy'. Also there are incorrectly labelled 'combo box' which are just labelled 'day and month'. The labelling to the element, as it is now, will not allow a screen reader user to easily identify exactly what is required from them.

On the 'NH Now - digital magazine: ' page, there is an incorrectly labelled form field.

If there is insufficient labelling to fields, it is very difficult, or even impossible to complete any tasks that need a form to be successfully filled in. All form fields should be clearly labelled, allowing a screen reader user to have all the information needed to complete any process.

Clearly labelled fields direct people to the appropriate dialogue boxes, and to what information is needed.

If all form fields are clearly labelled, it is not only beneficial to the person filling them in, but also for the site; as any information will get to them, along with it being correct."

Alan Sleat Screen Reader Assessor

Example Occurrences

- https://northhertfordshire.erevenues.co.uk/rev/question/0
- <u>https://www.north-herts.gov.uk/home/council-and-democracy/news-and-publications/nh-now-digital-magazine-north-herts</u>

Action Required

- 1. Ensure that all forms are labelled clearly.
- 2. Ensure fieldsets and legends are used correctly where appropriate.

WCAG References

1.1.1 Non-text Content: All non-text content that is presented to the user has a text alternative that serves the equivalent purpose, except for the situations listed below. (Level A)

• **Controls, Input:** If non-text content is a control or accepts user input, then it has a name that describes its purpose. (Refer to Guideline 4.1 for additional requirements for controls and content that accepts user input.)

1.3.1 Info and Relationships: Information, structure, and relationships conveyed through presentation can be programmatically determined or are available in text. (Level A)

3.3.2 Labels or Instructions: Labels or instructions are provided when content requires user input. (Level A)

4.1.2 Name, Role, Value: For all user interface components (including but not limited to: form elements, links and components generated by scripts), the name and role can be programmatically determined; states, properties, and values that can be set by the user can be programmatically set; and notification of changes to these items is available to user agents, including assistive technologies. (Level A)

Note: This success criterion is primarily for Web authors who develop or script their own user interface components. For example, standard HTML controls already meet this success criterion when used according to specification.

STAS-F05: Missing Notification of Mandatory Form Fields

Description

Providing a user with a clear indication of which form fields are mandatory will improve the accuracy of form data. On entering forms, there is no indication that any of the fields are mandatory. However, when the form is submitted without the required fields, a cue is then provided indicating which fields are mandatory (See Figure 12 to Figure 13).

There were instances where there were mandatory fields with no indication provided.

Ente	er your personal details below.	Your reference number for this session is NH1-0VG-4TD
Title		Save and come back later Exit
۲	Mr	
0	Mrs	
0	Ms	
0	Miss	
0	Other	
ſ		
		_
Firs	t name(s)	
alan		
		_
Suri	name	_
Suri		-
Suri	name	_
	name	-
slea	name	
slea	name	
slea Th	e answer that you provided for this question is invalid.	
slea Th	name	

Figure 12 shows the 'Moving into the area, personal details' page, which has mandatory fields with no indication provided beforehand.

nter your contact details below.	Your reference number for this session is NH1-0VG-4TD
You must enter either an email address or contact phone number.	Save and come back later Exit
Email address	
Contact phone number	
Previous Your Answers So Far Next	

Figure 13 shows the 'Moving into the area, contact details' page, which has mandatory fields with no indication provided beforehand.

User Comments

"There are mandatory fields that are not indicated on the 'Moving into the area, personal details' page, these are: 'all'. The reason for this is: ' the presumption was that all need filling in apart from the date of birth as it states 'not required by law' therefore came to the conclusion that all apart from the date of birth fields were mandatory and the date of birth fields were not. However, an error message came up above the statement for the date of birth and just below the surname edit box that the field is required, which lead to some confusion. A sighted person said that there is actually an arrow pointing down to the date of birth fields. The omission of these indications may result in the form taking longer to fill in; or the incorrect information will be submitted. The introduction of such indications will greatly improve the user's experience.

There are mandatory fields that are not indicated on the 'Moving into the area, contact details' page, these are: 'contact details'. On trying to go to the next page, the error message said 'you must enter either an e mail address or telephone number'. This information should be a heading before the forms to instruct the person on what details are required. The omission of these indications may result in the form taking longer to fill in; or the incorrect information will be submitted. The introduction of such indications will greatly improve the user's experience.

A screen Reader User finds it frustrating when mandatory fields are not clearly shown, or indicated, as they have to go back over the form to add in details that they were unaware that they had to, or did not really want to. All mandatory fields should be clearly indicated, normally with an '*', or notification announcement within the field, within the form field label. The addition of the mandatory indicator will ensure that everyone knows that that field needs to be filled in, which will save time when coming to submit the form."

Alan Sleat Screen Reader Assessor

Example Occurrences

- https://northhertfordshire.erevenues.co.uk/rev/question/0
- https://northhertfordshire.erevenues.co.uk/rev/question/3

Action Required

1. Ensure mandatory fields are indicated to users prior to submission.

WCAG References

1.1.1 Non-text Content: All non-text content that is presented to the user has a text alternative that serves the equivalent purpose, except for the situations listed below. (Level A)

• **Controls, Input:** If non-text content is a control or accepts user input, then it has a name that describes its purpose. (Refer to Guideline 4.1 for additional requirements for controls and content that accepts user input.)

3.3.2 Labels or Instructions: Labels or instructions are provided when content requires user input. (Level A)

4.1.2 Name, Role, Value: For all user interface components (including but not limited to: form elements, links and components generated by scripts), the name and role can be programmatically determined; states, properties, and values that can be set by the user can be programmatically set; and notification of changes to these items is available to user agents, including assistive technologies. (Level A)

Note: This success criterion is primarily for Web authors who develop or script their own user interface components. For example, standard HTML controls already meet this success criterion when used according to specification.

Further Information

Marking mandatory form fields is important to indicate to users what is necessary to complete a form. An asterisk is the common signal for a mandatory field, the code to create mandatory fields can be seen below:

```
<form action="demo_form.asp">

*Username: <input type="text" name="username" required>

<input type="submit">

</form>
```

STAS-F06: Form Error Handling

Description

When a user makes an error when submitting data to a form, the user should firstly be informed that they have made an error and secondly where the errors are located. This is especially important for screen reader users who will be unaware of any visual indication that there are input errors.

Errors with form submission should not rely solely on visual cues. The examples show that while error messages are given, they need to be search for, these can be found on the 'General contact online form' page (See Figure 14), on the 'Moving into the area, personal details' page (See Figure 15), and also on the 'Moving into the area, contact details' page (See Figure 16).

	This field is required		
Locality			
Town *			
Post Town	This field is required		
Post Iown			
County			
Postcode *			
Posicoue			
	This field is required		
How can we contact you *	Email Home phone Mobile phone		
	This field is required		
Enquiry Details			
Please enter the details of your enquiry here (Maximum			
of 1,000 characters) *			0
	This field is required		
Please review the details above and press 'submit' below	to send your enquiry.		
* Cancel		✓ Sub	mit
Popular services	Further information	Get in touch	

Figure 14 shows the 'General contact online form' page, which users need to search for.

NIL	Home Your Privacy
	Moving in to the Area
You must provide an answer for this question.	Save and come back later Exit
Title	
O Mr O Mrs	
O Ms	
O Miss	
O Other	
You must provide an answer for this question.	1
First name(s)	
You must provide an answer for this question.	•
Surname	
The answer that you provided for this question is invalid.	
Date of birth (not required by law)	
January V	

Figure 15 shows the 'Moving into the area, personal details' page, which gives an error message that users need to search for.

Enter your contact details below.	Your reference number for this session is NH1-0VG-4TD
You must enter either an email address or contact phone number.	Save and come back later Exit
Contact phone number	_

Figure 16 shows the 'Moving into the area, contact details' page, which gives an error message that users need to search for.

User Comments

"When submitting the form on the 'General contact online form' page, there was an error message, however, the Screen Reader User had to search the page for the error.

When submitting the form on the 'Moving into the area, personal details' page, there was an error message, however, the Screen Reader User had to search the page for the error. The cursor was sent to the top of the page.

When submitting the form on the 'Moving into the area, contact details' page, there was an error message, however, the Screen Reader User had to search the page for the error. The cursor landed within the e mail field, where the error message above stated that 'you must enter either an Email address or contact number'

When there is no error message, the form was not submitted; which, in turn, left the screen reader user wondering if the form was working, or not, as they had spent time carefully filling out the form. In the event that a person has either missed a mandatory field, or made an error to the information given, a 'Handling Error' message should alert the person on submission.

The result will be that they will know what error has been made that has prevented the information to be submitted, and quickly resolve the matter.

If there has been an error in filling in information within a form, or search, being directed to that error will not only save time but give confidence that the site will have all the details necessary to complete their enquiry.

The most effective method of telling someone of an error is by having a heading, which the person has been directed to, which clearly locates the error; and they can then quickly navigate to it and change it. The result is that, even though they have made an error, it is quickly rectified. Another option is that the person is taken directly to the field that has an error, which is good if there is only one error evident. However, if there is more than one, then the person will have to try and 'Submit' it again, for the page to tell them they have another error, which will take much longer than having a list of errors, as suggested previously."

Alan Sleat Screen Reader Assessor

Example Occurrences

- <u>https://northhertfordshire-</u> self.achieveservice.com/en/AchieveForms/?mode=fill&consentMessage=yes&form_uri=san dbox-publish://AF-Process-3155163b-703f-4f59-8cf9-c7072ec1836b/AF-Stage-92602396-5024-4b26-93d3-0c5cca46c3fb/definition.json&process=1&process_uri=sandboxprocesses://AF-Process-3155163b-703f-4f59-8cf9-c7072ec1836b&process_id=AF-Process-3155163b-703f-4f59-8cf9-c7072ec1836b&noLoginPrompt=1
- https://northhertfordshire.erevenues.co.uk/rev/question/0
- https://northhertfordshire.erevenues.co.uk/rev/question/3

Action Required

- 1. Ensure that users are informed that an error has occurred
- 2. Provide a user with a list of where the errors occur and help to fix the errors

WCAG References

3.3.1 Error Identification: If an input error is automatically detected, the item that is in error is identified and the error is described to the user in text. (Level A)

3.3.3 Error Suggestion: If an input error is automatically detected and suggestions for correction are known, then the suggestions are provided to the user, unless it would jeopardize the security or purpose of the content. (Level AA)

STAS-F07: Non-Descriptive Alt Text

Description

Describing the content of images is very important to give users with a visual impairment a similar experience of a website as sighted visitors. Without a valid alternative text, Screen Reading software will use the filename of the image to try and describe the content of the image. Missing out alternative text or using a non-descriptive alternative text can cause confusion for screen reader users.

There were a number of instances where images had non-descriptive alt text such as on the 'Home' page (See Figure 17), and the 'NH Now - digital magazine:' page (See Figure 17), this shows an example of images with alt text that fails to provide a clear description of what the image contains. Screen reader users will not be able to understand the images or access any information contained within the images.

lect a Graphic	
files/High%20Sheriff%20Visit%20Social%20Media	<u>о</u> к
Emoji: Universal recycling symbol	
View image on Twitter	<u>C</u> ancel
View image on Twitter	
Emoji: Fallen leaf	
Emoji: Performing arts	
View image on Twitter	
Emoji: Dizzy symbol	
Emoji: Dizzy symbol	
View image on Twitter	
Emoji: Universal recycling symbol	
View image on Twitter	
View image on Twitter	
View image on Twitter	
Emoji: Green heart	
Emoji: Person raising both hands in celebration	
Emoji: Open hands sign	
Emoji: Waving hand sign	_
Emoii: Clanning hands sign	<u>-</u>

Figure 17 shows the 'Home' page which has non-descriptive alt text.

elect a Graphic	
File PDF icon	<u>о</u> к
PDF icon	<u>C</u> ancel
Follow us on Twitter	
Follow us on Facebook	
Follow us on Instagram	
Follow us on YouTube	

Figure 18 shows the 'Home' page which has non-descriptive alt text.

50	elect a Graphic	×
	northhertsdc/photo_large	<u>o</u> k
	Follow us on Twitter	
	Follow us on Facebook	Cancel
	Follow us on Instagram	
	Follow us on YouTube	

Figure 19 shows the 'NH Now - digital magazine:' page which has non-descriptive alt text.

User Comments

"There is a graphic on the 'Home' page, which have no comprehensive Alt Text. The labelling to the graphic is 'Files/High%20Sheirff%20visit%20socialmedia'.

There are graphics on the 'Garden Waste Collection Service' page, which have no comprehensive Alt Text. The labelling to the graphics are 'file'. The other graphics are labelled 'PDF'.

There are graphics on the 'NH Now - digital magazine: ' page, which has non-descriptive Alt Text. The labelling to the graphics is 'North heart/photo_large'.

If an Image is not clearly described with an Alt Text', and only has the file number to it, then it makes it impossible for a screen reader user to know what it is depicting.

Some people may have seen before and, so, having the interaction of an image being described, brings the page alive for them.

In addition, people will not worry that they are missing vital information that is being given within the image."

Alan Sleat Screen Reader Assessor

Example Occurrences

- https://www.north-herts.gov.uk/
- https://www.north-herts.gov.uk/home/waste-and-recycling/garden-waste-collectionservice#main-content
- https://www.north-herts.gov.uk/home/council-and-democracy/news-and-publications/nhnow-digital-magazine-north-herts

Action Required

- 1. Ensure all non-text content has a suitable descriptive alternative text.
- 2. Ensure that all images used purely for decoration purposes have a blank alternative text attribute, i.e. alt="".
- 3. Ensure that all non-text content used as a link to other information is given a suitable descriptive alternative text to indicate what content is being linked to.

WCAG References

1.1.1 Non-text Content: All non-text content that is presented to the user has a text alternative that serves the equivalent purpose, except for the situations listed below. (Level A)

- **Controls, Input:** If non-text content is a control or accepts user input, then it has a name that describes its purpose. (Refer to *Guideline 4.1* for additional requirements for controls and content that accepts user input.)
- **Time-Based Media:** If non-text content is time-based media, then text alternatives at least provide descriptive identification of the non-text content. (Refer to *Guideline 1.2* for additional requirements for media.)
- **Test:** If non-text content is a test or exercise that would be invalid if presented in text, then text alternatives at least provide descriptive identification of the non-text content.
- **Sensory:** If non-text content is primarily intended to create a specific sensory experience, then text alternatives at least provide descriptive identification of the non-text content.
- **CAPTCHA:** If the purpose of non-text content is to confirm that content is being accessed by a person rather than a computer, then text alternatives that identify and describe the purpose of the non-text content are provided, and alternative forms of CAPTCHA using output modes for different types of sensory perception are provided to accommodate different disabilities.
- **Decoration, Formatting, Invisible:** If non-text content is pure decoration, is used only for visual formatting, or is not presented to users, then it is implemented in a way that it can be ignored by assistive technology.

1.4.5 Images of Text: If the technologies being used can achieve the visual presentation, text is used to convey information rather than images of text except for the following: (Level AA)

- Customizable: The image of text can be visually customized to the user's requirements;
- **Essential:** A particular presentation of text is essential to the information being conveyed.

Note: Logotypes (text that is part of a logo or brand name) are considered essential.

STAS-F08: Missing Alt Text

Description

All images must contain a valid alternative text to allow screen readers to hear the description of the image. If an item is used for decoration, a null alt attribute should be included (alt=""), to hide the items from Screen Reading software. It will cause less confusion, while making the website more usable and accessible as a result.

Furthermore, an image with a null ALT attribute should not have a TITLE or ARIA label attributes, as it can impact on screen reader users as follows:

JAWS: Ignores all images with ALT="".

NVDA: Reads some images with ALT="" and a TITLE or ARIA label. WindowEyes: Reads images with ALT="" and a TITLE or ARIA label.

VoiceOver: Reads images with ALT="" and a TITLE or ARIA label.

There are a number of instances where images are missing alternative text, such as the 'NHDC awards grant to Royston's University of the Third Age' page (See Figure 20); this is also the case on the 'Local bereavement charity, Stand by Me, to receive over £2000 from NHDC's outgoing Chairman' page (See Figure 21), on the 'Hitchin Town Hall to host multicultural celebration' page (See Figure 22), on the 'New art exhibitions launch at North Hertfordshire Museum this autumn' page (See Figure 23), and on the 'Horses lend a helping hoof at Brandles School in Baldock' page (See Figure 24).



Figure 20 shows the 'NHDC awards grant to Royston's University of the Third Age' page which has missing alternative text.



Figure 21 shows the 'Local bereavement charity, Stand by Me, to receive over £2000 from NHDC's outgoing Chairman' page which has missing alternative text.



Figure 22 shows the 'Hitchin Town Hall to host multicultural celebration' page which has missing alternative text.



Figure 23 shows the 'New art exhibitions launch at North Hertfordshire Museum this autumn' page which has missing alternative text.



Figure 24 shows the 'Horses lend a helping hoof at Brandles School in Baldock' page which has missing alternative text.

User Comments

"Including a clear label for all graphics that are used to convey specific information will enable screen reader users to identify what the item is meant to represent. This will improve the overall usability and accessibility of the content as a result."

Alan Sleat Screen Reader Tester

Example Occurrences

- <u>https://www.north-herts.gov.uk/nhdc-awards-grant-royston%E2%80%99s-university-third-age</u>
- <u>https://www.north-herts.gov.uk/local-bereavement-charity-stand-me-receive-over-</u> %C2%A32000-nhdc%E2%80%99s-outgoing-chairman
- https://www.north-herts.gov.uk/hitchin-town-hall-host-multicultural-celebration
- <u>https://www.north-herts.gov.uk/new-art-exhibitions-launch-north-hertfordshire-museum-autumn</u>
- https://www.north-herts.gov.uk/horses-lend-helping-hoof-brandles-school-baldock

Action Required

1. Ensure that all images used purely for decoration purposes have a blank alternative text attribute, i.e. alt="".

- 2. Ensure that all non-text content used as a link to other information is given a suitable descriptive alternative text to indicate what content is being linked to.
- 3. Ensure that any image with a null alternative text has no title attribute

WCAG References

1.1.1 Non-text Content: All non-text content that is presented to the user has a text alternative that serves the equivalent purpose, except for the situations listed below. (Level A)

- **Controls, Input:** If non-text content is a control or accepts user input, then it has a name that describes its purpose. (Refer to *Guideline 4.1* for additional requirements for controls and content that accepts user input.)
- **Time-Based Media:** If non-text content is time-based media, then text alternatives at least provide descriptive identification of the non-text content. (Refer to *Guideline 1.2* for additional requirements for media.)
- **Test:** If non-text content is a test or exercise that would be invalid if presented in text, then text alternatives at least provide descriptive identification of the non-text content.
- **Sensory:** If non-text content is primarily intended to create a specific sensory experience, then text alternatives at least provide descriptive identification of the non-text content.
- **CAPTCHA:** If the purpose of non-text content is to confirm that content is being accessed by a person rather than a computer, then text alternatives that identify and describe the purpose of the non-text content are provided, and alternative forms of CAPTCHA using output modes for different types of sensory perception are provided to accommodate different disabilities.
- **Decoration, Formatting, Invisible:** If non-text content is pure decoration, is used only for visual formatting, or is not presented to users, then it is implemented in a way that it can be ignored by assistive technology.

STAS-F09: Incorrect Heading Structure

Description

Screen reader and other assistive technology users have the ability to navigate web pages by heading structure. This means that the user can read or jump directly to top level elements (<h1>), next level elements (<h2>), third level elements (<h3>), and so on. Viewing or listening to this outline should give them a good idea of the contents and structure of the page.

The 'Home' page contains a heading structure that is missing a <h1>, <h2> & <h3> tag (See Figure 25 & Figure 26). This can also be seen on the 'Garden Waste Collection Service' page (See Figure 27 & Figure 28), on the 'Your collection date' page (See Figure 29 & Figure 30), on the 'General contact (before you begin)' page (See Figure 31 & Figure 32), and also on the 'News and articles' page (See Figure 33 & Figure 34).

There are multiple pages on the website that contain an illogical heading structure.

Heading List			×
Leisure : 3			Move To Heading
Parking : 3			Canaal
Latest news : 2			Cancel
What's on : 2			
September : 3			
Social media: 2			
Tweets by @NorthHertsD	C:1		
Benefite · A		<u> </u>	
Sort Headings In <u>T</u> ab Order C Alphabetically			
Display		1	
All Headings	C Level <u>4</u> Headings		
C Level <u>1</u> Headings	C Level <u>5</u> Headings		
C Level 2 Headings	C Level <u>6</u> Headings		
C Level <u>3</u> Headings			

Figure 25 shows the 'Home' page which has an illogical heading structure.

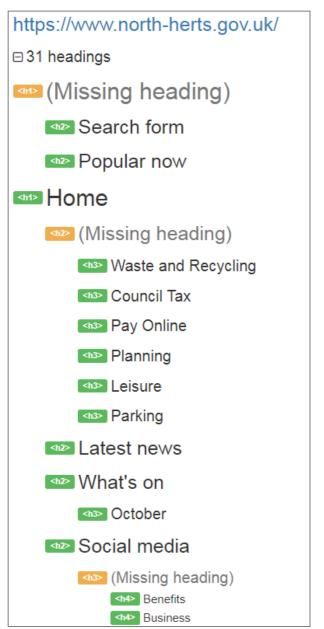


Figure 26 shows the 'Home' page which has an illogical heading structure.

ading List			
Search form: 2			Move To Heading
Garden Waste Collection S	Service : 1		
How to sign up : 2			<u>C</u> ancel
How does it work?: 2			
Prices - 2019/20 : 2			
What can be placed in the	brown bin? : 2		
Collections : 2			
If you do not wish to sign	0 · au	_	
Sort Headings In <u>T</u> ab Order C Alghabetically			
Display		_	
💿 All Headings	C Level <u>4</u> Headings		
C Level <u>1</u> Headings	C Level <u>5</u> Headings		
C Level <u>2</u> Headings	C Level <u>6</u> Headings		

Figure 27 shows the 'Garden Waste Collection Service' page which has an illogical heading structure.

https://www.north-herts.gov.uk/home/waste-and-recycling/garden-waste-collection-service#main-content
□ 13 headings
(Missing heading)
Search form
Garden Waste Collection Service
I How to sign up
How does it work?
Figure 28 shows the Corden Waste Collection Service' page which has an illusivel heading

Figure 28 shows the 'Garden Waste Collection Service' page which has an illogical heading structure.

eading List		
Collection Details : 1 Your Options : 4		Move To Heading
Sort Headings		
In <u>T</u> ab Order		
C Alphabetically		
Display		_
All Headings	C Level <u>4</u> Headings	
C Level <u>1</u> Headings	C Level <u>5</u> Headings	
C Level 2 Headings	C Level <u>6</u> Headings	
C Level <u>3</u> Headings		

Figure 29 shows the 'Your collection date' page which has an illogical heading structure.

https://north- herts.whitespacews.com/north/Address/Details/10008 1260736
□2 headings
Collection Details
Image: Missing heading)
(Missing heading) (h4> Your Options

Figure 30 shows the 'Your collection date' page which has an illogical heading structure.

н	Heading List				
	Before you begin : 1	Move To Heading			
	Sign up for an account to manage your service requests and accounts with us. Creating an account saves you time with auto-completion of your contact information when completing forms and the ability to view a history of your requests and accounts	Cancel			
	Popular services : 3	<u>S</u> anoor			
	Further information : 3				
	Get In touch: 3				
	Sort Headings				
	C In Tab Order				
	C Alghabetically				
	Display				
	All Headings C Level 4 Headings				
	C Level 1 Headings C Level 5 Headings				
	C Level 2 Headings C Level 6 Headings				
	C Level 3 Headings				

Figure 31 shows the 'General contact (before you begin)' page which has an illogical heading structure.

https://northhertfordshire- self.achieveservice.com/AchieveForms/? mode=fill&consentMessage=yes&form_uri=sandbox- publish://AF-Process-3155163b-703f-4f59-8cf9- c7072ec1836b/AF-Stage-92602396-5024-4b26-93d3- 0c5cca46c3fb/definition.json&process=1&process_uri =sandbox-processes://AF-Process-3155163b-703f- 4f59-8cf9-c7072ec1836b&process_id=AF-Process- 3155163b-703f-4f59-8cf9-c7072ec1836b				
⊡ 5 headings				
Image: Before you begin				
(Missing heading)				
 (Missing heading) Sign up for an account to manage your service requests and accounts with us. Creating an account saves you time with auto-completion of your contact information when completing forms and the ability to view a history of your requests and accounts. 				
Popular services				
Further information				
Get in touch				

Figure 32 shows the 'General contact (before you begin)' page which has an illogical heading structure.

eading List		
Search form : 2 News and Publications : 1 Latest News : 3 Get Updates and News b NH Now - digital magazine Outlook Magazine : 3 Filming in North Hertfordst Consultations : 3 Sort Headings	y Email : 3 e for North Herts : 3	Move To Heading
C Alphabetically		
Display All Headings C Level <u>1</u> Headings C Level <u>2</u> Headings C Level <u>3</u> Headings	C Level <u>4</u> Headings C Level <u>5</u> Headings C Level <u>6</u> Headings	:

Figure 33 shows the 'News and articles' page which has an illogical heading structure.



Figure 34 shows the 'News and articles' page which has an illogical heading structure.

User Comments

"On the 'Home' page, there is an illogical heading structure. There is a heading level 1 which is assigned to guide people to the main information on the page. The rest of the headings are in an illogical order. The sequence of headings goes 'The first three headings have been given a H2, followed by several H3. The heading number 15 is the H1, then the headings change again to heading level H4'. The headings, as they are, make it difficult for a screen reader user to navigate around the page.

On the 'Garden Waste Collection Service' page, there is an illogical heading structure. There is a heading level 1 which is assigned to guide people to the main information on the page. The rest of the headings are in an illogical order. The sequence of headings goes 'The first heading on the page has been given a H2 for search, the second heading is the H1 and then the headings go in a logical order'. The headings, as they are, make it difficult for a screen reader user to navigate around the page.

On the 'Your collection date' page, there is an illogical heading structure. There is a heading level 1 which is assigned to guide people to the main information on the page. The rest of the headings are in an illogical order. The sequence of headings goes 'the first heading is the H1, but the next heading has been given a H4'. The headings, as they are, make it difficult for a screen reader user to navigate around the page.

On the 'General contact (before you begin)' page, there is an illogical heading structure. There is a heading level 1 which is assigned to guide people to the main information on the page. The rest of the headings are in an illogical order. The sequence of headings goes 'the first heading is the H1, but then the next heading has been given a H4'. The headings, as they are, make it difficult for a screen reader user to navigate around the page.

On the 'News and articles' page, there is an illogical heading structure. There is a heading level 1 which is assigned to guide people to the main information on the page. The rest of the headings are in an illogical order. The sequence of headings goes 'the first heading is a H2, followed by the H1. However, it then jumps again to a H3'. The headings, as they are, make it difficult for a screen reader user to navigate around the page.

The headings, as they are, make it difficult for a screen reader user to navigate around the page. The benefit of a good heading structure is that the user will be able to quickly skip through the headings, and view what the contents of the page holds. In addition, when the level of importance is set to a number in a logical manner, this will enable the user to find any information relevant to them in a more comprehensive way. This, in turn, will leave them wanting to look for more information within the site."

Alan Sleat Screen Reader Assessor

Example Occurrences

- https://www.north-herts.gov.uk/
- https://www.north-herts.gov.uk/home/waste-and-recycling/garden-waste-collectionservice#main-content
- https://north-herts.whitespacews.com/north/Address/Details/100081260736
- <u>https://northhertfordshire-</u> self.achieveservice.com/AchieveForms/?mode=fill&consentMessage=yes&form_uri=sandb ox-publish://AF-Process-3155163b-703f-4f59-8cf9-c7072ec1836b/AF-Stage-92602396-5024-4b26-93d3-0c5cca46c3fb/definition.json&process=1&process_uri=sandboxprocesses://AF-Process-3155163b-703f-4f59-8cf9-c7072ec1836b&process_id=AF-Process-3155163b-703f-4f59-8cf9-c7072ec1836b
- https://www.north-herts.gov.uk/home/council-and-democracy/news-and-publications

Action Required

- 1. Ensure that all pages contain a heading 1.
- 2. Ensure that all heading on a page follow a logical structure.
- 3. Ensure that the heading structure represents the information structure of the page

WCAG References

1.3.1 Info and Relationships: Information, structure, and relationships conveyed through presentation can be programmatically determined or are available in text. (Level A)

2.4.6 Headings and Labels: Headings and labels describe topic or purpose. (Level AA)

Further Information

Heading structure should follow a logical, numerical order, and example of this can be seen below. It should always begin with a heading 1.

<h1>Colours <h2>Shades of Red <h3>Crimson <h3>Ruby <h2>Shades of Blue <h3>Aqua <h3>Aquamarine <h2>Shades of Green <h3>Harlequin <h3>Olive

STAS-F10: Empty Headings

Description

Screen reader and other assistive technology users have the ability to navigate web pages by structure. This means that the user can read or jump directly to top level elements (<h1>), next level elements (<h2>), third level elements (<h3>), and so on. Viewing or listening to this outline should give them a good idea of the contents and structure of the page. There are empty headings on some pages. This may mean that screen reader users spend time looking for content that is not there.

There were empty headings on several of the pages tested throughout the website;

The Election Results 2017' page contains an empty heading's (See Figure 35), this is also the case on the Hearings Timetable' page (See Figure 36), on the Hearing Timetable and Statements - Week 1 - 13-16 November 2017' page (See Figure 37), on the 'Election Results 2016' page (See Figure 38), and the 'Chairman's Volunteer Achievement Awards' page (See Figure 39).

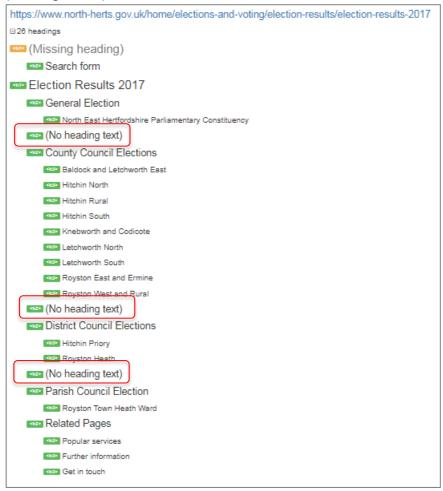


Figure 35 shows 'Election Results 2017' page which has empty headings (Shown in Red).

https://www.north-herts.gov.uk/planning/planning-policy/local-plan/local-plan-examination/hearings-timetable
B24 headings
(Missing heading)
Search form
🔤 Hearings Timetable
See Hearings Timetable - Week 1
Monday 13th November - Thursday 16th November
Hearings Timetable - Week 2
Monday 20th November - Thursday 23rd November
Marings Timetable - Week 3
Monday 27th November - Thursday 30th November
Hearings Timetable - Week 4
Tuesday 12th December - Wednesday 13th December
Hearings Timetable - Week 5
Tuesday 23rd January - Thursday 25th January
(No heading text)
erings Timetable - Week 6
Monday 5th February - Thursday 8th February
No heading text)
Hearings Timetable - Week 7
Monday 26th February - Thursday 1st March Internings Timetable - Week 8
Monday 28th March - Tuesday 27th March
Related Pages
Popular services
Sector Further information
••>• Get in touch

Figure 36 shows 'Hearings Timetable' page which has empty headings (Shown in Red).



Figure 37 shows 'Hearing Timetable and Statements - Week 1 - 13-16 November 2017' page which has empty headings (Shown in Red).

https://www.north-herts.gov.uk/home/elections-and-voting/election-results/election-results-2016
⊖27 headings
(Missing heading)
Search form
■ Election Results 2016
Hitchin Oughton By Election - 10 November 2016
District Council Elections
Baldock East
Baldock Town
nar Chesfield
Mar Hitchin Bearton
Market Hitchin Highbury
Hitchin Oughton
Hitchin Priory
Hitchin Walsworth
Mar Hitchwood, Offa & Hoo
saze Knebworth
••== Letchworth East
M3P Letchworth Grange
see Letchworth South East
Letchworth South West
Letchworth Wilbury
(No heading text)
Parish Council Elections
(No heading text)
St Paul's Walden
Related Pages
Popular services
Further information
Set in touch

Figure 38 shows the 'Election Results 2016' page which has empty headings (Shown in Red).

https://www.north-herts.gov.uk/home/community/chairmans-volunteer-achievement-awards
□ 15 headings
(Missing heading)
Search form
Chairman's Volunteer Achievement Awards
■Partners and Sponsors
Award Categories
Caring Award
Dedication Award
Green Award
Sporting Achievement Award
Star Award Star Award
(No heading text)
(No heading text)
Related Pages
Popular services
Surface Further information
Get in touch

Figure 39 shows the 'Chairman's Volunteer Achievement Awards' page which has empty headings (Shown in Red).

User Comments

"There were several pages where 'empty headings' were found. Not all screen reader software will ignore empty headings, if the heading tags are empty, this can cause confusion for screen reader users. "

Alan Sleat Screen Reader Tester

Occurrences

This issue occurs throughout the site.

Example Occurrences

- <u>https://www.north-herts.gov.uk/home/elections-and-voting/election-results/election-results-2017</u>
- <u>https://www.north-herts.gov.uk/planning/planning-policy/local-plan/local-plan-examination/hearings-timetable</u>
- <u>https://www.north-herts.gov.uk/planning-policy/local-plan/local-plan-examination/hearing-sessions/hearing-timetable-and-statements</u>
- <u>https://www.north-herts.gov.uk/home/elections-and-voting/election-results/election-results-2016</u>
- https://www.north-herts.gov.uk/home/community/chairmans-volunteer-achievement-awards

Action Required

1. Ensure that all headings contain content.

WCAG References

1.3.1 Info and Relationships: Information, structure, and relationships conveyed through presentation can be programmatically determined or are available in text. (Level A)

2.4.6 Headings and Labels: Headings and labels describe topic or purpose. (Level AA)

Further Information

Give all headings meaningful content so users can find what they are looking for and not waste their time searching for areas that do not exist. A code example can be seen below:

<h1>Disaster preparation</h1> Correct <h1> </h1> Incorrect

STAS-F11: Non-Descriptive Link Text

Description

The text of a link should describe the destination of the link and the link's purpose. Providing a descriptive link text will allow users to easily determine the function of the link and make educated decisions to click the link or not. Examples can be seen on the 'Home' page (See Figure 40), and also on the 'NH Now - digital magazine: ' page (See Figure 41).

If it is not possible to identify the purpose of the link from the link text itself, then this information should be provided in context.

Lir	Links List 🛛 🗙					
	Council Tax How to pay, discounts, exemptions, valuations, support, e-billing					
	Pay Online Pay your Council Tax, parking ticket (PCN), business rates, sales i 🛁 🛛					
	Planning Planning applications, Local Plan, planning advice, policy, conservati Leisure Leisure centres, events, outdoor recreation, markets, allotments Parking Parking tickets, car parks, parking permits, season tickets, parking re					
	files/High%20Sheriff%20Visit%20Social%20Media					
	High Sheriff visits North Herts					
	More Dewe					
	Display	- Sort Links				
	All Links	In Tab Order	<u>M</u> ove To Link			
	- Aji Linka		0 otiusto Link			
	C ⊻isited Links Only	C Alphabetically	<u>A</u> ctivate Link			
	C Unvisited Links		Cancel			
	https://www.north-herts.gov.uk/high-sheriff-visits-north-herts					

Figure 40 shows the 'Home' page, which has non-descriptive link text (Shown in Red).



Figure 41 shows the 'NH Now - digital magazine: ' page, which has non-descriptive link text (Shown in Red).

User Comments

"There is a link on the 'Home' page, which is just labelled,

'Files/High%20Sheirff%20visit%20socialmedia'. The labelling does not give enough description, or direction in the labelling to inform a screen reader user.

There is a link on the 'NH Now - digital magazine: ' page, which are labelled, 'void (4) and north heart /photo?large'. The labelling does not give enough description, or direction in the labelling to inform a screen reader user.

Links: that are 'Non-Descriptive In Context', does not inform a screen reader user what information will be gained on activation. Intern, making the site frustrating or impossible for people to use. On the other hand, a well labelled descriptive link with information around the link to give enough information to make an informative decision to activate it and read the information contained within the newly opened page.

The labelling is not just in the interest of the person on the site, but the site itself.

Alan Sleat Screen Reader Assessor

Example Occurrences

- <u>https://www.north-herts.gov.uk/</u>
- <u>https://www.north-herts.gov.uk/home/council-and-democracy/news-and-publications/nh-now-digital-magazine-north-herts</u>

Action Required

1. Ensure the purpose of links can be determined from context (programmatically determinable).

WCAG References

1.3.1 Info and Relationships: Information, structure, and relationships conveyed through presentation can be programmatically determined or are available in text. (Level A)

2.4.4 Link Purpose (In Context): The purpose of each link can be determined from the link text alone or from the link text together with its programmatically determined link context, except where the purpose of the link would be ambiguous to users in general. (Level A)

Further Information

Link text should be a clear description to the destination of the link. It should avoid vague content such as 'click here' and 'more information'. More information on how to display inks can be found on http://www.w3.org/TR/UNDERSTANDING-WCAG20/navigation-mechanisms-refs.html

STAS-F12: Inaccessible Non-HTML Documents

Description

A number of non-HTML documents, such as Adobe Acrobat (PDF) files, were encountered. In order for users to access the content contained within non-HTML documents, these documents should be accessible or have an accessible alternative.

The PDF documents examined had issues that prevented certain users from being able to access the content. A number of PDFs did not contain a headings structure, making it difficult for screen reader users to understand and navigate the structure of the document.

(Please note that this is an automated test, our user testers also found that the document in question also had an ambiguous title)

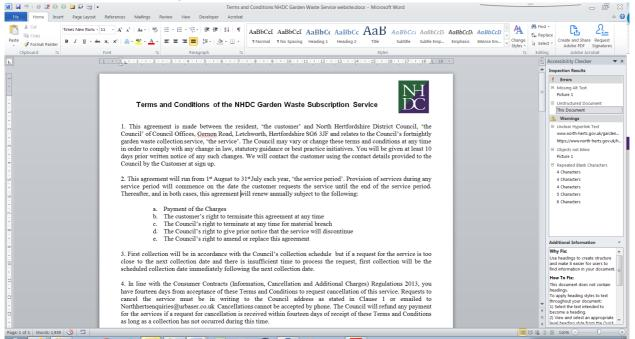


Figure 42 shows the 'Garden Waste Service - Terms and Conditions' which has failed parts of Words own accessibility checker.

A	١cc	essibility Checker 💿 🔻 🗙								
	Inspection Results									
	2	Errors								
	Ξ	Missing Alt Text								
		Picture 1								
		Unstructured Document								
		This Document								
		Warnings								
	Ξ	Unclear Hyperlink Text								
		www.north-herts.gov.uk/garden								
		https://www.north-herts.gov.uk/h								
	Ξ	Objects not Inline	-							
		Picture 1								
	Ξ	Repeated Blank Characters								
		4 Characters								
		4 Characters								
		4 Characters								
		5 Characters								
		6 Characters								

Figure 43 shows the accessibility checker in greater details on the "Garden Waste Service - Terms and Conditions".

Nort	h Hertfordshire District Council
Nor	th Hertfordshire District Council
	ste Collection, Trade Waste & Street Cleansing licies
there and actio and	h Hertfordshire District Council follows the principles of the waste hierarchy and fore these policies should be viewed within this context to ensure we promote encourage the most favoured waste management options. The preferred ns are to firstly reduce waste where it is produced, after this to promote reuse refurbishment, next we encourage high quality recycling and compost and finally lable disposal of waste to landfill.
to op in se with	policy wording has been written to enable the service across the two authorities erate in as consistent a manner as possible. However due to some differences rvice provision, some policies have had to be detailed to the specific area, albeit a common over arching statement where possible. This document details NHDC ies only.
POL	ICY DESCRIPTION
Don	nestic Waste Collection Service Policies
1a.	Standard service for individual houses North Herts
<u>2.</u> 3.	Variations from the standard service Multi-occupancy properties (flats blocks etc.)
	3a North Herts
4.	Mixed Domestic / Commercial properties (Mixed hereditament properties)
<u>5.</u>	Number of sacks provided 5a North Herts
6.	Extra waste capacity
7.	Items prohibited from domestic wheeled bins / sacks
8.	Excess waste/ side waste 8a North Herts
9.	Bin lids
10.	Rejected/ contaminated wheeled bins and sacks
11.	Collection day and time
12.	Collection point for wheeled bins/ sacks
<u>13.</u> 14.	Return of bins Missed collections
15.	Assisted collections
16.	Frozen compostable waste bins
<u>17.</u> 18.	Overweight wheeled bins and sacks
	Ownership of wheeled bins/sacks Stickers on wheeled bins
	Provision of new / replacement wheeled bins
19.	
	Lost or stolen wheeled bins
<u>19.</u> 20.	Lost or stolen wheeled bins Damaged wheeled bins
<u>19.</u> 20. 21.	Lost or stolen wheeled bins

Figure 44 shows the 'North Hertfordshire Waste Policies - April 2018, PDF', which is inaccessible.

R PD	F Acces	ssibi	lity		cke		6	About
Noncon Provide and Annual States and Annual Provide and Annual Provide Annual Pro	Title (no title) Filename NH Policies A Language	p ril 201 8		eb versi Pages	on_0.pd		Accès Acces	ng für alle pour tous so per tutti s for all
	en-GB	-	tags)	13		L KE		
Summary Report This PDF fi Checkpoint	ile is not PDF/U/	A complia	nt. Passed	Warned	Failed		Sponsors printsa	atz
PDF Syntax			28	0	0	~	SHOLK	
X Fonts				0	4			
X Content			53904	0	54388		SZBL	IND
			0	0	0		Schweizerischer Z	
Embedded Files	, ,						für das Blindenwe	esen
 Embedded Files Natural Languag 			53904	0	0			
-	ge		53904 172		0 172			% <
🖋 Natural Languag	ge		00000					
 Natural Languag Structure Eleme Structure Tree Role Mapping 	ge ents		172	0	172			So PDF
 Natural Languag Structure Eleme Structure Tree Role Mapping Alternate Descri 	ge ents		172 0	0	172 0			č />
 Natural Languag Structure Eleme Structure Tree Role Mapping Alternate Descri Metadata 	ge ents iptions		172 0 0 0	0 0 0 0	172 0 0 86 6		Ac	gang für alle
 Natural Languag Structure Eleme Structure Tree Role Mapping Alternate Descri 	ge ents iptions		172 0 0	0 0 0 0	172 0 0 86	~		ang für alle
 Natural Languag Structure Eleme Structure Tree Role Mapping Alternate Descri Metadata 	ge ents iptions ngs	SI SI	172 0 0 0	0 0 0 0 0 0 0 0	172 0 0 86 6 4	~		gang für alle tes pour tous tesso per tutti tess for all

Figure 45 shows the PAC report for the 'North Hertfordshire Waste Policies - April 2018, PDF'.




Figure 46 shows the 'Hertfordshire Fire and Rescue Service ORGANISED EVENTS, PDF', which is inaccessible.

× PD	F Access	sibi	lity		cke on: 3.0.7.		B About
Accession of years (1997) Accession of the Accession of	Title (no title) Filename FP organised ev Language (no language)	Tags		Pages 2	Size 79		Zugang für alle Accès pour tous Accesso per tust Accesso for all
Summary Report This PDF fik	e is not PDF/UA o	omplia	nt. Passed	Warned	Failed		Sponsors
PDF Syntax			Passed 6	vvarned 0	Falled	~	Schweizerischer Zentralverei für das Blindenwesen
Fonts			6	0	0		
Content			10376	0	10388		Access1)
Embedded Files			10570	0	10500		ACCESSIBLE documents for everyon
X Natural Language	2		0	0	10376		
			0	0	0		
Structure Elemen			0	0	0		Zugang für all Accès pour tou Accesso per tu
 Structure Element Structure Tree 			0	0	0		Access for all
•			•				
O Structure Tree	tions		0	0	0		
 Structure Tree Role Mapping 	itions		-	0 0	0 6		
 Structure Tree Role Mapping Alternate Description 			0	-	-		
 Structure Tree Role Mapping Alternate Descrip Metadata 	gs	SI	0	0	6		printsatz

Figure 47 shows the PAC report for the 'Hertfordshire Fire and Rescue Service ORGANISED EVENTS, PDF'.

Garden Waste Collection Service FAQs
What is the Garden Waste Collection Service?
Why are you now charging for garden waste collections? Is it legal to charge for the collection of garden waste?
Why can't the charge be added to Council Tax?
Are concessions available?
Can I have more than one brown bin?
Can I sign up part way through the year? How much does the service cost?
When will my garden waste be collected?
How will collection staff know if I have signed up to the new service?
How can I stop other people putting their waste into the garden waste bin(s) that I am payli for?
Can I have an assisted collection for the Garden Waste Collection Service?
What do I do if I don't want a garden waste collection?
What do I do if I don't wish to re-subscribe to the Garden Waste service? How do I dispose of my garden waste if I choose not to sign up to the Garden Waste
Collection Service?
Can I put garden waste in my purple bin?
Can I have garden waste collections if I live in a flat?
Can I share a brown bin with my neighbour? How do I receive a refund if I have changed my mind or accidentally ordered more bins that
How do I receive a rerund in I have changed my mind or accidentally ordered more bins that I need?
What is accepted in the brown bin garden waste service?
Can I put pet bedding from vegetarian animals in the garden waste bin?
Can I put cat litter, even if it is compostable / biodegradable, in my brown bin?
Can I take the service with me when I move house? What will happen if someone puts their brown bin out for collection but they have not signe
up to the service?
Why can I no longer put food waste in the brown bin?
What should I do if my question has not been answered?
What is the Garden Waste Collection Service?
It is an opt-in, chargeable service to have garden waste (including: grass and hedge
cuttings, leaves, flowers, prunings, twigs, small branches and fallen fruit) collected fortnigh
from your existing 240L brown bin. Food waste is collected separately from garden waste from your 23 litre brown caddy. This is collected weekly for no additional charge.
(back to top)
Why are you now charging for garden waste collections?
Like many Councils we have a reduced budget from central Government and need to save
£4.2 million pounds annually by 2021/22. We can therefore no longer afford to subsidise th
cost of collecting this additional waste. The decision to charge for garden waste collections
one of many difficult decisions the Council has faced to help reduce the costs of providing
services. (See minutes of Cabinet meeting 16.10.17) Unlike household waste and recycling there's no legal requirement to collect garden waste
and councils can charge for collections. The income from charging for garden waste
collections will make the service self-financing. Over half of all Councils in England charge
for this service and have done for many years.

Figure 48 shows the 'Garden Waste Collection FAQ 2019 pdf', which is inaccessible.

PAC 3 - PDF Accessibilit	,	lity		cke			- ×
Title (no title Filename Garden Languag en-GB	Waste Collect		2019 pd Pages 5	Size	3 KE	ᢤ	Zugang für alle Accès pour tous Accesso par tutti Access for all
Summary Report This PDF file is not P	DF/UA complia				9	Sponsors	acc1)
Checkpoint		Passed	Warned				ments for everyone
✓ PDF Syntax		339	0	0	^		
Fonts		20	0	4			Zugang für alle
Content		31790		0			Accès pour tous Accesso per tutti
C Embedded Files		15620	0	0			Access for all
 Natural Language Structure Elements 		15620 572		0			
Structure Tree		648	-	0		SZE	LIND
Role Mapping		746	-	0		Schweizerisc für das Blind	her Zentralverein
X Alternate Descriptions		1300	-	114		for oas sline	enwesen
•••		2	-	4		nriat	cotz
💥 Metadata		14	0	2		pring	satz
X Metadata X Document Settings							
••	🖪 St	ummary R	eport as P	DF		BIT	CONTRACT
Document Settings		ummary Ro ogical Strue		DF		BIT	

Figure 49 shows the PAC report for the 'Garden Waste Collection FAQ 2019 pdf'.

W 🖌 🤊 - 🗸 💥 😔 😑 🎦 🔐 =	Event Management Plan template_0.docx - Microsoft Word
File Home Insert Page Layout References Mailings Review View Developer Acrobat	
▲ Cut Calbri (lood) 11 A' A > - ※ II< - II	AaBbCCDd AaBbCC AaBbC AaBbC AaBbC AaBbCc AaBbCci AaBbCci AaBbCci AaBbCcci AaBbCcco AaBbCco AaB
	- 1 - 7 - 1 - 8 - 1 - 9 - 1 - 1 - 1 - 1 - 1 - 2 1 - 1 - 1 -
	Inspection Results
l Even	t Management Plan
Title of Event:	
Itie of Event:	
Location of Event:	¥
Date of Event:	Additional Information ^
Page: 1 of 6 Words: 525 🕉 🖸	

Figure 50 shows the 'Event Management Plan Template, WORD doc' which has failed parts of Words own accessibility checker.

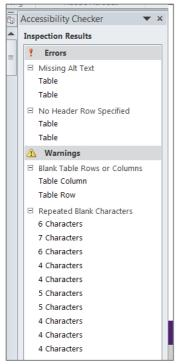


Figure 51 shows the accessibility checker in greater details on the 'Event Management Plan Template, WORD doc'.

User Comments

"On activating the link 'Garden Waste Service - Terms and Conditions, word doc', in a 'PDF' format, on the 'Garden Waste Collection service' page, it was inaccessible for a screen reader user. The reason for this was there are no headings to the document to assist a Screen Reader User to navigate around the document'.

On activating the link 'North Hertfordshire Waste Policies - April 2018, PDF', in a 'PDF' format, on the 'Garden waste collection service' page, It was inaccessible for a screen reader user. The reason for this was there were no headings on the document to assist the Screen Reader User to navigate around the document.

There were a lot of well labelled links on the document, although there was one link just labelled '6''.

On activating the link 'Event Management Plan Template, word doc', in a 'PDF' format, on the 'events advice and guidance' page, It was inaccessible for a screen reader user. The reason for this was there were no headings to guide a Screen Reader |User around the document. The formatting did not allow a Screen Reader User to read the content of the page in full, but they could navigate down line by line'.

On activating the link 'Relevant Conditions for a Premises License and details to be accounted for within an Event Management Plan, PDF', in a 'PDF' format, on the 'events advice and guidance' page, It was inaccessible for a screen reader user. The reason for this was' There were no headings to assist a Screen Reader user around the document. '.

The issue of inaccessible elements on a document will prevent all the information being understood, or forms from being filled in. As result, making it difficult, to find the exact information. Examples of these elements are as follows: unlabelled links, graphics or headings. In addition, there is an issue with words which are pushed together; which, to a screen reader user, sounds garbled. All these anomalies will leave the user missing out on vital information."

Alan Sleat Screen Reader Assessor

Example Occurrences

- https://www.north-herts.gov.uk/sites/northherts-cms/files/Terms and Conditions NHDC Garden Waste Service website.docx
- <u>https://www.north-herts.gov.uk/sites/northherts-</u> cms/files/NH%20Policies%20April%202018%20-%20PDF%20web%20version 0.pdf
- <u>https://www.north-herts.gov.uk/sites/northherts-cms/files/Event Management Plan</u> <u>template 0.docx</u>
- https://www.north-herts.gov.uk/sites/northherts-cms/files/FP organised events.pdf
- <u>https://www.north-herts.gov.uk/sites/northherts-</u> cms/files/Garden%20Waste%20Collection%20FAQ%202019%20pdf.pdf

Action Required

- 1. Ensure all non-HTML documents are accessible.
- 2. Provide accessible alternatives to inaccessible non-HTML documents where applicable.

Note: The Shaw Trust Accessibility Services recognises that it may be impractical to make all non-HTML documents accessible due to volume and complexity. In this scenario, only proof of policy to make all future non-HTML documents accessible is required for conformance.

WCAG References

1.1.1 Non-text Content: All non-text content that is presented to the user has a text alternative that serves the equivalent purpose, except for the situations listed below. (Level A)

- **Controls, Input:** If non-text content is a control or accepts user input, then it has a name that describes its purpose. (Refer to *Guideline 4.1* for additional requirements for controls and content that accepts user input.)
- **Time-Based Media:** If non-text content is time-based media, then text alternatives at least provide descriptive identification of the non-text content. (Refer to *Guideline 1.2* for additional requirements for media.)
- **Test:** If non-text content is a test or exercise that would be invalid if presented in text, then text alternatives at least provide descriptive identification of the non-text content.
- **Sensory:** If non-text content is primarily intended to create a specific sensory experience, then text alternatives at least provide descriptive identification of the non-text content.
- **CAPTCHA:** If the purpose of non-text content is to confirm that content is being accessed by a person rather than a computer, then text alternatives that identify and describe the purpose of the non-text content are provided, and alternative forms of CAPTCHA using output modes for different types of sensory perception are provided to accommodate different disabilities.
- **Decoration, Formatting, Invisible:** If non-text content is pure decoration, is used only for visual formatting, or is not presented to users, then it is implemented in a way that it can be ignored by assistive technology.

STAS-F13: Missing 'Skip' Navigation

Description

The purpose of skip navigation is to provide a mechanism to bypass blocks of material that are repeated on multiple web pages by skipping directly to the main content of the web page. One of the first interactive items on a web page should be a link to the beginning of the main content. Activating the link sets focus beyond the repeated content to the main content of the page.

If there is no 'Skip' Navigation present, screen reader users would have to listen to content on pages visited on the website, and keyboard only users would have to tab through all the links until they arrive at the main content of the page. Ideally, the 'skip' to content link should take the user to just above the header of the main content at the top left hand side.

While conducting the test, on the 27/09/2019 there were no 'Skip navigation' links on these pages; 'Contact us online' (See Figure 52) and 'General contact (before you begin)' (See Figure 53).

inks List		×					
North Hertfordshire District Co	puncil	-					
Register							
Login							
North Hertfordshire District Co	North Hertfordshire District Council						
Home							
Services							
main Council website							
Report a missed his collection		<u> </u>					
Display	Sort Links						
All Links	In <u>T</u> ab Order	Move To Link					
○ Visited Links Only	C Alphabetically	<u>A</u> ctivate Link					
C Unvisited Links		Cancel					
http://www.north-herts.gov.uk	d						
naparti in tratera interes go trat	**						

Figure 52 shows the 'Contact us online' links list which doesn't have 'Skip Navigation' links.

Links List		×
North Hertfordshire District Cou Register Login North Hertfordshire District Cou Home Services Sign up now		▲
Display All Links Visited Links Only Unvisited Links http://www.north-herts.gov.uk/	Sort Links	Move To Link

Figure 53 shows the 'General contact (before you begin)' links list which doesn't have 'Skip Navigation' links.

User Comments

"While conducting the test, on the27/09/2019 there were no 'Skip navigation' links. On these pages:

'Contact us online' 'General contact (before you begin)'

The 'Skip navigation' facility will prevent any difficulty in jumping to the main contents of the page; which is useful for users, especially on other pages from the 'Home' page. The information that is before the main contents has already been viewed, therefore, to get to the main information quicker and more precisely, the 'Skip navigation' will improve the experience, and encourage visitors to spend more time on the site."

Alan Sleat Screen Reader Assessor

Example Occurrences

- https://northhertfordshire-self.achieveservice.com/
- <u>https://northhertfordshire-</u> self.achieveservice.com/AchieveForms/?mode=fill&consentMessage=yes&form_uri=sandb ox-publish://AF-Process-3155163b-703f-4f59-8cf9-c7072ec1836b/AF-Stage-92602396-5024-4b26-93d3-0c5cca46c3fb/definition.json&process=1&process_uri=sandboxprocesses://AF-Process-3155163b-703f-4f59-8cf9-c7072ec1836b&process_id=AF-Process-3155163b-703f-4f59-8cf9-c7072ec1836b
- <u>https://northhertfordshire-</u> self.achieveservice.com/en/AchieveForms/?mode=fill&consentMessage=yes&form_uri=san
 <u>dbox-publish://AF-Process-3155163b-703f-4f59-8cf9-c7072ec1836b/AF-Stage-92602396-5024-4b26-93d3-0c5cca46c3fb/definition.json&process=1&process_uri=sandbox-processes://AF-Process-3155163b-703f-4f59-8cf9-c7072ec1836b&process_id=AF-Process-3155163b-703f-4f59-8cf9-c7072ec1836b&noLoginPrompt=1</u>

Action Required

 Provide a mechanism to bypass blocks of repeating links ('skip navigation link'). For example, Skip to main content

WCAG References

2.4.1 Bypass Blocks: A mechanism is available to bypass blocks of content that are repeated on multiple Web pages. (Level A)

STAS-F14: Non-Descriptive Page Titles

Description

The title of the page helps users to navigate a website by providing a description of the current page. There were a number of instances where the page title was not unique to the content and failed to provide a clear description; an example of this can be seen on the 'Add content' page which has a title of 'Home' across five different web address (See Figure 54).

Users need to know where they are on a website and what the webpage is about without having to read through the whole page.

https://www.north-herts.gov.uk/node/add/www.n	orth-herts O -	<u>a</u> c.		dd con	tont I N	orth Lla	urt V	NH A	dd con	tont I N	lorth U	ortfor	NH A	dd con	tont I N	orth LL	artfor		dd cont	ont I No
View Favorites Tools Help			DC A		itterit (IN-		nu ^	DC A	uu con	itterit () i		ertior		au con	iterit (N	orunni	anuor		uu com	encino
Check - 🧠 CSS - 👘 Images - 📰 Colour - 📠	Structure 👻 🗐	Tables •	🕶 🐚 F	rames	- 🕕 D	loc Info	. 🗸 🛛 🥭	IE 🕶 🛛	🕭 Dev	/ 🥜 a\	√iewer	📝 Re	fs 🕶 🛛 🍯	Brows	sers 🕶					
	NH N DC F	lori Iert	th tfoi	rds	shir our	e	Ti	tle: He	ome		Searc	h			u wish	to sea	rch fo	r.		۹.
	Home /	Add co	onten	t																
	Add c	ont	ent																	
	Hitchin Ev Public Eve																			
	A B	С	D	E	F	G	Н	I	J	L	М	Ν	0	Р	R	S	Т	۷	W	Z

Figure 54 shows 'Add content' page which has the title 'Home' but 5 different web address'.

Example Occurrences

'Add content' and 'Home' are found on:

- <u>https://www.north-herts.gov.uk/node/add/www.north-</u> <u>herts.gov.uk/home/community/grants/area-committee-grants</u>
- https://www.north-herts.gov.uk/node/add/www.home-startherts.org.uk/get-support/
- https://www.north-herts.gov.uk/node/add/www.medicaldetectiondogs.org.uk
- https://www.north-herts.gov.uk/node/add/www.north-herts.gov.uk/home/waste-andrecycling
- <u>https://www.north-herts.gov.uk/node/add/www.north-</u> <u>herts.gov.uk/home/community/grants/community-facilities-capital-projects-fund</u>

Action Required

1. Ensure the all pages have a unique, descriptive and meaningful page title.

WCAG References

2.4.2 Page Titled: Web pages have titles that describe topic or purpose. (Level A)

STAS-F15: Duplicate ID's

Description

Duplicate ID errors are known to cause problems for assistive technologies when they are trying to interact with content. Duplicate values of type ID can be problematic for screen reader users that rely on this attribute to accurately convey relationships between different parts of content to users.

For example, a screen reader may use ID values to identify the applicable header content for a data cell within a data table, or an input control to which a given label applies. If these values are not unique, the screen reader will be unable to programmatically determine which headers are associated with the data cell or which control is associated with which label or name.

The following example issues have been found that may cause issues for assistive technology.

Page checked	https://www.	north-herts.gov.uk/calendar-node-field-date-recurring/year/2019-03
	1.	#calendar-2019-03-31
	2.	#calendar-2019-04-01
	3.	#calendar-2019-04-02
7 duudiaata id	4.	#calendar-2019-04-03
7 duplicate id	5.	#calendar-2019-04-04
	6.	#calendar-2019-04-05
	7.	#calendar-2019-04-06

Example Occurrences

https://www.north-herts.gov.uk/calendar-node-field-date-recurring/year/2019-03

Action Required

1. Ensure that all values of type ID are unique in the Web page

WCAG References

4.1.1 Parsing: In content implemented using markup languages, elements have complete start and end tags, elements are nested according to their specifications, elements do not contain duplicate attributes, and any IDs are unique, except where the specifications allow these features. (Level A)

Note: Start and end tags that are missing a critical character in their formation, such as a closing angle bracket or a mismatched attribute value quotation mark are not complete.

STAS-F16: HTML Markup Errors

Description

Some pages have markup errors and parsing errors that may impact on assistive technologies and may cause screen readers to miss content. Markup errors like missing end tags mean screen readers may skip important content.

Page checked:	Page checked: <u>https://www.north-herts.gov.uk/</u>											
Total	Parsing	HTML	Link	WCAG A	WCAG AA							
148	0	145	0	2	1							
HTML used:	XHTML+RDFa	1.0	1	1								

Page checked:	https://www.north-herts.gov.uk/home/leisure					
Total	Parsing	HTML	Link	WCAG A	WCAG AA	
109	0	107	0	1	1	
HTML used:	XHTML+RDFa	1.0				

Page checked:	https://www.north-herts.gov.uk/home/parking					
Total	Parsing	HTML	Link	WCAG A	WCAG AA	
107	0	105	0	1	1	
HTML used:	XHTML+RDFa	1.0				

Page checked:	ed: https://www.north-herts.gov.uk/home/planning					
Total	Parsing	HTML	Link	WCAG A	WCAG AA	
111	0	109	0	1	1	
HTML used:	XHTML+RDFa	1.0				

Page checked:	https://www.north-herts.gov.uk/home/council-tax					
Total	Parsing	HTML	Link	WCAG A	WCAG AA	
101	0	99	0	1	1	
HTML used:	XHTML+RDFa	1.0	I	1	·	

Example Occurrences

- <u>https://www.north-herts.gov.uk/</u>
- https://www.north-herts.gov.uk/home/leisure
- https://www.north-herts.gov.uk/home/parking
- https://www.north-herts.gov.uk/home/planning
- https://www.north-herts.gov.uk/home/council-tax

Action Required

1. Ensure that no HTML parsing errors exist and that can impact use of assistive technologies.

WCAG References

4.1.1 Parsing: In content implemented using markup languages, elements have complete start and end tags, elements are nested according to their specifications, elements do not contain duplicate attributes, and any IDs are unique, except where the specifications allow these features. (Level A)

Note: Start and end tags that are missing a critical character in their formation, such as a closing angle bracket or a mismatched attribute value quotation mark are not complete.

4.1.2 Name, Role, Value: For all user interface components (including but not limited to: form elements, links and components generated by scripts), the name and role can be programmatically determined; states, properties, and values that can be set by the user can be programmatically set; and notification of changes to these items is available to user agents, including assistive technologies. (Level A)

Note: This success criterion is primarily for Web authors who develop or script their own user interface components. For example, standard HTML controls already meet this success criterion when used according to specification.

Priority AA Issues

There are no issues present that affect Level AA criteria only.

Advisories

STAS-A01: Links to Non-HTML Documents

Description

Links to non-HTML documents often omit their file type and file size in a way that can be determined by assistive technologies. Sometimes an image of the file type and textual file size is included on the page, but is not part of the link; this will therefore not be picked up by assistive technology as easily as if it were part of the link itself

Links to non-HTML documents should open in a new window. This is because certain file types may open in a browser plugin by default, which can cause issues for assistive technology users. Users may find that they cannot navigate back to the previous page, making navigation difficult. Opening documents in a new window enables these users to close the window with the open file and return to their previous location. (See Figure 55 to Figure 59).

M NOTULI HELLIOLUSIIILE WASLE POLICIES - APTIL 2018	221'0A VD
 Garden Waste Service - Frequently Asked Questions June 2019 North Hertfordshire Waste Policies - April 2018 	333.52 KB 331.09 KB
<u>Garden Waste Service - Terms and Conditions</u>	1.14 MB
Unlike household waste and recycling, there is no legal requiremen garden waste and councils can charge for collections. The income f for garden waste collections will make the service self-financing. Ov Councils in England charge for this service and have done for many Attachment	from charging ver half of all
Why is the garden waste service chargeable? Like many Councils we have a reduced budget from central Govern to save £4.2 million pounds annually by 2021/22. The decision to ch waste collections is one of many difficult decisions the Council has reduce the costs of providing services.	narge for garden
available at <u>getcomposting.com</u> or you can create a compost heap	oosters are in your garden.

Figure 55 shows the 'Garden Waste Collection Service' page which has links to non-HTML Documents.

<u>Fire Safety Advice and your Responsibilities</u> - advice from Hertfordshire F Rescue Service	Fire and	
Fairgrounds and fairs quick guide The <u>Gambling Commission</u> have a quick guide to help the owners of fairs fairgrounds understand how the Gambling Act 2005 affects them.	s and	
Guidance on inflatables		
Use of Drones		
The CAA produce a good practice guide, if the company are a profit makin organisation they will need to hold a Permission for Ariel Work (PFAW) lic	0	
The link below takes you through to the CAA Guidance for keeping your drone flight safe and legal		
https://www.caa.co.uk/Consumers/Model-aircraft-and-drones/Flying-drones/		
Attachment	Size	
Relevant Conditions for a Premises Licence and details to be	79.52	
accounted for within an Event Management Plan	КВ	
🖹 <u>Event Managment Plan Template</u>	25.5	
	КВ	
A B C D E F G H I J L M N O) PRSTVW 7	

Figure 56 shows the 'Events Advice and Guidance' page which has links to non-HTML Documents.

We aim to provide a response as soon as possible, but in so a need to respect information that could be confidential or commercial reasons).	
Published Data	
This data is provided for free reuse, including commercial r	euse. The right for
further use is covered by the Open Government License, pu	Iblished by the National
Archives.	
Attachment	Size
Total Spend - April - August 2019	354.22 KB
🖻 <u>Total Spend - April - August 2019</u>	601.18 KB
Total Spend 2018 - 2019	1.3 MB
🖻 <u>Total Spend 2018 - 2019</u>	1.12 MB
Total Spend 2017 - 2018 (PDF)	859.03 KB
🖻 Total Spend 2017 - 2018 (CSV)	1.24 MB
☐ Total Spend 2016 - 2017 (PDF)	721.99 KB
🖻 Total Spend 2016 - 2017 (CSV)	1.04 MB
☐ Total Spend 2015 - 2016 (PDF)	821.91 KB
Total Spend 2015 - 2016 (CSV)	1.23 MB
a Total Spend 2014-2015 (PDF)	670.59 KB

Figure 57 shows the 'Payments to Suppliers' page which has links to non-HTML Documents.

Community Grants Awarded	Related Pages	
Cumulative reports, listing grants and awards to local of below. These reports are available as Comma Separate and PDF files below. Reports show all transactions. Publication of these lists forms part of the Council's co transparent with its residents. Transactions will be upor quarter. Last updated: 29 August 2019.	ed Value (CSV) spreadsheet mmitment to be open and	 Grants Overview Area Committee Grants
Attachment	Size	
☑ Community Grants 2017-2018 (PDF)	175.35 KB	
🖻 Community Grants 2017-2018 (CSV)	7.13 KB	
Community Grants 2016-2017 (PDF)	182.91 KB	
Community Grants 2016-2017 (CSV)	10.99 KB	
Community Grants 2015-2016 (PDF)	71.21 KB	
Community Grants 2015-2016 (CSV)	22.52 KB	

Figure 58 shows the 'Community Grants Awarded' page which has links to non-HTML Documents.

 over 60 years of age unemployed receiving disability benefit or income support a full-time student over 18 years of age. 	
If you have received an invoice for your allotment, you can pay online.	
Subsidised compost bins The Hertfordshire WasteAware Partnership provide <u>home compost bins</u> to Hertfordshire residents at subsidised prices, these can be really useful on an Allotment Plot.	
Other allotments <u>Baldock Allotment and Leisure Gardener's Association</u> (BALGA) manage allotment sites in Baldock.	
<u>Letchworth Garden City Heritage Foundation (LGCHF)</u> also run additional allotment sites.	
Royston Town Council allotment sites are located in Green Street.	
A number of <u>Parish Councils</u> run their own allotment sites; please contact them directly for availability.	
Attachment Size	
Where do I start? 1018.81 KB	

Figure 59 shows the 'Apply for an Allotment' page which has links to non-HTML Documents.

User Comments

There was no information on the 'Garden waste service terms and conditions' link on the 'Garden Waste Collection Service' page, to tell the person what format the document is in, as it is labelled: 'file' whereas the others have PDF. To improve this document, the labelling should have been 'word doc'.

There was no information on the 'Management Plan Template' link on the 'Events Advice and guidance' page, to tell the person what format the document is in, the graphic says file, were as word document would be more descriptive.

When a Non HTML document has no indication alongside the link of its format, it is very hard for a Screen Reader User to know what will happen when activating the link. In addition, whether they have the software to read such a document becomes problematic. Therefore, the link that opens a non-HTML document should have information of the format and size alongside the link. The inclusion of this information will allow people the full knowledge of what format the document is in, and whether they have the software to read such a format; or whether there may be an issue in reading it within that format.

In addition, the information about the size of the document may determine the time it may take to upload, or the memory they have on their device.

Clear information on links of this kind will assist everyone using the site, and encourage them to open the information."

Alan Sleat Screen Reader Assessor

Example Occurrences

- https://www.north-herts.gov.uk/home/waste-and-recycling/garden-waste-collectionservice#main-content
- https://www.north-herts.gov.uk/home/leisure/events/events-advice-and-guidance
- https://www.north-herts.gov.uk/home/council-data-and-performance/budgets-andspending/payments-suppliers
- https://www.north-herts.gov.uk/home/community/grants/community-grants-awarded
- https://www.north-herts.gov.uk/home/leisure/apply-allotment

Recommendations

1. Ensure links to non-HTML documents include file type and file size within the link text.

STAS-A02: Accessibility Statement

Description

An accessibility statement will allow disabled users to check if there are any features implemented on the site to enhance a user's experience. Many users with disabilities will look for the accessibility statement before viewing a site. They would expect to find information on how to use the site, what measures have been taken to ensure accessibility is important, and also any limitations the site may have due to third party applications.

The Link to your Accessibility Statement is also important; most users would at least expect this towards the top of the links list for any page on the site. On the 'Home' Page, the link appears 77 out of 89, on the 'Contact us online' page, the link appears 47 out of 59, on the 'Pay your council tax' page, the link appears 42 out of 54,

Lin	ks List		×
	Find your Bin Collection Day View Planning Applications How to Pay your Council Tax Council and Committee Meetings Apply for Housing Jobs at the Council		•
	Accessibility Cookies Display C All Links C Visited Links Only C Unvisited Links	Sort Links In <u>T</u> ab Order Al <u>p</u> habetically	<u>M</u> ove To Link <u>A</u> ctivate Link Cancel
F	nttps://www.north-herts.gov.uk/n	ode/380	

Figure 60 shows the links list for the 'Home' page.

Γ	76. Jobs at the Council	https://www.north-herts.gov.uk/node/1682
	77. Accessibility	https://www.north-herts.gov.uk/node/380
	78. Cookies	https://www.north-herts.gov.uk/node/382

Figure 61 shows the links list for the 'Home' page.

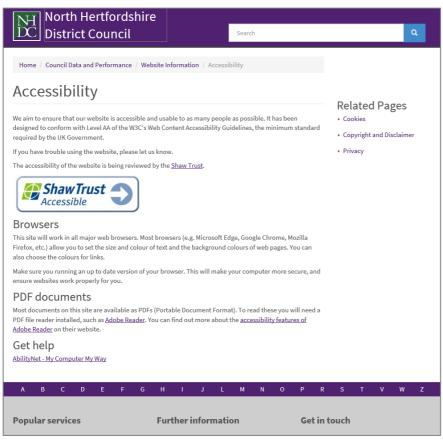


Figure 62 shows the 'Accessibility' page.

Links List		×
Find your Bin Collection Day View Planning Applications How to Pay your Council Tax Council and Committee Meeting Apply for Housing Jobs at the Council Accessibility	8	▲
Display	Sort Links Sort Links Alghabetically Node/380	Move To Link

Figure 63 shows the links list for the 'Contact us' page.

46. Jobs at the Council	https://www.north-herts.gov.uk/node/1682
47. Accessibility	https://www.north-herts.gov.uk/node/380
48. Cookies	https://www.north-herts.gov.uk/node/382

Figure 64 shows the links list for the 'Contact us' page.

Links List		×
Find your Bin Collection Day View Planning Applications How to Pay your Council Tax Council and Committee Meeting Apply for Housing Jobs at the Council Accessibility	18	▲
Display	Sort Links Sort Links Alghabetically k/hode/380	Move To Link

Figure 65 shows the links list for the 'Pay your council tax' page.

41. Jobs at the Council	https://www.north-herts.gov.uk/node/1682
42. Accessibility	https://www.north-herts.gov.uk/node/380
43. Cookies	https://www.north-herts.gov.uk/node/382

Figure 66 shows the links list for the 'Pay your council tax' page.

User Comments

"The 'Accessibility' link on the 'Home' page was link number '77', out of: '89'.

There is a reasonable statement on the Accessibility page. The only change that will improve the statement and site is more information on how the site is assisting people with assistive technology, such as: Skip link etc.

The 'Accessibility' link on the 'Contact us online' page was link number '47', out of: '59'.

The 'Accessibility' link on the 'Pay your council tax' page was link number '42', out of: '54'.

The position of the Accessibility statement as it is makes it difficult for a Screen Reader user to find and activate to the information.

A link situated at the top of the page, will allow a Screen Reader user to quickly find the resource being given and gain any knowledge from the site that will make the process of finding information on the site more productive."

Alan Sleat Screen Reader Assessor

Example Occurrences

- <u>https://www.north-herts.gov.uk/</u>
- https://www.north-herts.gov.uk/home/council-data-and-performance/websiteinformation/accessibility#main-content
- https://www.north-herts.gov.uk/home/council-data-and-performance/websiteinformation/accessibility#main-content
- <u>https://www.north-herts.gov.uk/contact-us</u>
- https://www.north-herts.gov.uk/home/council-tax/pay-your-council-tax#main-content

Recommendation

1. Include a descriptive accessibility statement with links from all pages.

Shaw Trust is a charity which was founded in the village of Shaw, Wiltshire in 1982.

Our Vision:

Shaw Trust believes that everyone has the right to employment, inclusion and independence.

Our Purpose is to:

Focus on people who experience barriers related to disability, health and other disadvantages, providing personalised support to enable them to work, gain independence and control and contribute to family and community life.

Influence policy and improve the lives of disabled and disadvantaged people.

By working with businesses, commissioners and partner organisations, we've helped over 450,000 people achieve employment, inclusion and independence.

If you would like to know more about Shaw Trust please contact us today. Call: 01225 716300 Email: info@shaw-trust.org.uk Web: www.shaw-trust.org.uk

A Company Limited by Guarantee. Registered Number 1744121 Registered Charity Number in England & Wales 287785 Registered Charity Number in Scotland SC039856





